XB8 0.5 joule xenon beacons range

Intrinsically safe (Ex ia), weatherproof



CROUSE-HINDS

Overview

This range of ruggedised, intrinsically safe and weatherproof beacons, intended for use in potentially explosive atmospheres, have been designed with high ingress protection to cope with the harsh environmental conditions found offshore and onshore in the oil, gas and petrochemical industries. The unit is available in 12V and 24V versions and for gas groups IIB or IIC.

A lower cost, uncertified version is available.

Features

- Zones 0, 1, 2 & safe area use
- Ex ia IIB/IIC T4
- ATEX approved, Ex II 1G
- BASEEFA certified
- IECEx certified Ga
- TR CU certified
- IP66 & IP67
- Certified temperature: –55°C to +60°C

- Corrosion resistant GRP body
- High intensity flash
- Clear polycarbonate lens
- Retained stainless steel cover screws
- Encapsulated electronics





Eaton Unit B, Sutton Parkway Oddicroft Lane Sutton in Ashfield United Kingdom NG17 5FB

T: +44 (0) 1623 444 400 www.crouse-hinds.com/hac MEDCSales@Eaton.com © 2015 Eaton All Rights Reserved Printed in UK Publication No.DSMC0013/A July 2016

Eaton is a registered trademark. All other trademarks are property


of their respective owners.

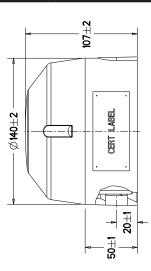


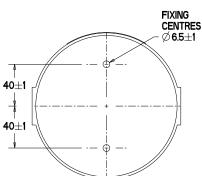
Please check here for latest version of the datasheet

All specifications, dimensions, weights and tolerances are nominal (typical) and Eaton reserve the right to vary all data without prior notice. No liability is accepted for any consequence of use.

Certifications	
ATEX Ex ia	Cert. no. BAS00ATEX1258X Certified to: EN60079-0, EN60079-11 Ex II 1G, Ex ia IIB/IIC T4 Ga. System cert. no. Baseefa13Y0230
IECEx Ex ia	Cert. no. IECEx BAS 10.0111X Certified to: IEC60079-0, IEC60079-11 Ex ia IIB/IIC T4 Ga
TR CU Ex ia	0Ex ia IIB/IIC T4 Ga Russian Fire Approved
ABS	American Bureau of Shipping Type Approval
Specifications	
Material	UV stable glass reinforced polyester body Clear polycarbonate cover/lens Retained stainless steel cover screws
Finish	Painted red as standard or to customer specification
Tube energy	IIB version 0.5 Joules IIC version 0.4 Joules
Weight	1.4 kg
Certified temp	-55°C to +60°C
Ingress protection	IP66 & IP67
Tube life	>1 x 10 ⁶ flashes
Voltage	12V or 24V via suitable barrier
Current consumption	24V IIB model – 71mA max. nominal 24V IIC model – 55mA max. nominal 12V IIB & IIC models – 52mA max. nominal
Tube type	Xenon discharge
Lens colour	Clear as standard. Coloured options available
Terminals	8 x 2.5mm ²
Flash rate	1 flash per second
Labels	Duty and tag labels optional
Cable entries	Up to 3 x M20 via knockouts



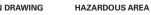


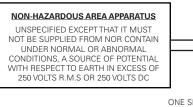


NON-HAZARDOUS AREA

INSTALLATION DRAWING

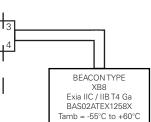
Ŧ







2



Note: Refer to unit instruction sheet for full installation drawings Refer to technical manual/system certificate for suitable safety devices

Ordering requirements

The following code is designed to help in selection of the correct unit. Build up the reference number by inserting the code for each component into the appropriate box

